# **IREM-IV** SYSTEM

### **SPECIFICATIONS**

### **IREM-IV** Camera

- 1016 x 1016px LN2-Cooled MCT Array
- 18 micron pixel size
- 440 2500nm Spectral Range
- 6 Position Motorized Lens Turret
- 6 Position Dual Internal Cooled Filter/Aperture Wheels
- >20 Hour LN2 Hold time

### System Dimensions

### Microscope

- 810mm x 876mm x 813mm
- 160kg
- **Electronics Rack**
- 610mm x 1283mm x 762mm
- 90kg

### Motion System

- 25nm Resolution
- 100mm Range (x-y-z)
- Damped Vibration Isolation
- Motorized Sample Tip-Tilt Option

### System Features

- Inverted Microscope Design Allows docking with all common testers
- Optional Wafer Probing Capability
- Optional Laser Sensor Measures DUT surface tilt/profile
- Modular Upgrade Path/Optical Expansion Port Suitable for intergating external laser scanner or other optical systems (Contact IRLabs)



Intuitive User Friendly Software with CAD Overlay, powerful image processing tools and project manager.

## **Available Lenses**

Magnification	1x	10x	20x	20x	20x	50x	100x	380x	380x
NA	0.05	0.26	0.50	0.60	0.40	0.70	0.70	3.0	3.3
Working Distance	35.0mm	30.5mm	12.0mm	10.0mm	20.0mm	10.0mm	10.0mm	SIL	SIL
Field of View	18.432mm x 18.432mm	18.432mm x 18.432mm	0.922mm x 0.922mm	0.922mm x 0.922mm	0.922mm x 0.922mm	0.370mm x 0.370mm	0.184mm x 0.184mm	0.050mm x 0.050mm	0.050mm x 0.050mm



# **IRLabs.com**


1808 East 17th Street • Tucson, AZ 85719-6505 • 520.622.7074 sales@IRLabs.com



A SUBSIDIARY OF INFRARED LABORATORIES, INC.

The newly improved IREM-IV system is ready to solve your toughest infrared photon emission FA problems. For over 20 years, IRLabs has worked with the world's leading semiconductor companies to provide the most sensitive photon emission FA tools. Learn more about how IRLabs can provide a customized solution for you...

### **HIGHEST RESOLUTION** Debug 10 nm Process





# **IREM-IV** PHOTON EMISSION MICROSCOPE SYSTEM

# IRLabs.com

# **IREM-IV**

# ULTRA-LOW NOISE MCT (HqCdTe) CAMERA

The IREM-IV camera provides ultra-low noise extended wavelength PEM imaging, with proven emission imaging sensitivity on 10 nm devices operating at 400 mV. We design and build our own cameras for low-maintenance operation with superior features including a 6-position lens turret and LN2 hold time longer than 20 hours. An optical expansion port provides an upgrade path for external laser scanning OBIRCH, LADA, TIVA, and other imaging modes

# SIL 3.3 NA OBJECTIVE

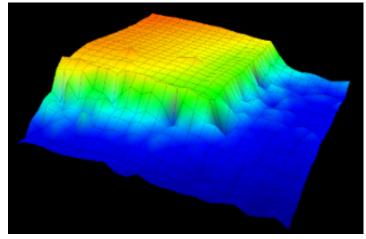


The 3.3NA SIL objective is the latest in our family of custom designed lenses optimized to provide superior, diffraction-limited imaging over the entire field-of-view. Our patented self-aligning SIL tip automatically levels to conform to the local contour of the device under test. Our unique tip flexure design provides the lowest contact force in the industry, so it is suitable for imaging mounted devices or

bare wafers. Contact IRLabs to arrange a demonstration using your device or wafer.

# SURFACE PROFILE SENSOR

The integrated profile sensor measures device surface contour with height resolution better than 10 um. Localized surface tilting from turned-down edges or device bowing can be directly measured and compensated using the tip-tilt table integrated with our precision x-y-z camera stage. When combined with our self-aligning SIL tip, the result is trouble-free SIL imaging.





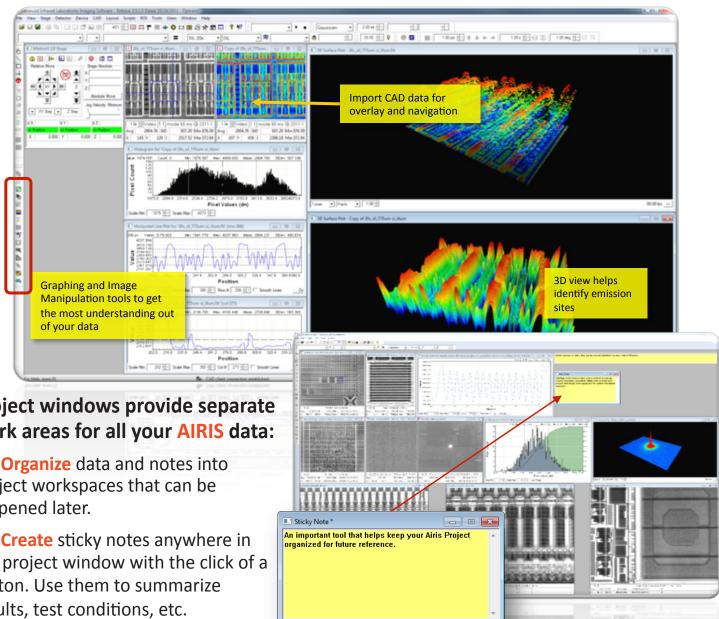
# DUAL COOLED FILTER/APERTURE WHEELS

Extended wavelength PEM imaging is typically thermal background noise-limited. IREM-IV provides two internal cooled filter wheels so the optimum spectral filter or background limiting aperture is always available for any measurement scenario.

# **AIRIS Software EASE OF USE – MAXIMIZED THROUGHPUT**

Controlling the IREM system is easy with AIRIS software which also provides comprehensive image analysis and test project management tools:

- Create large field-of-view, high resolution mosaic images
- Automate measurement tasks with AIRIS scripting



## **Project windows provide separate** work areas for all your AIRIS data:

- Organize data and notes into project workspaces that can be reopened later.
- Create sticky notes anywhere in the project window with the click of a button. Use them to summarize results, test conditions, etc.

# CUSTOMER SERVICE PARTNERSHIP

IRLabs works with customers to create customized solutions for their unique FA requirements. We offer comprehensive service and support plans to ensure maximum uptime and quality for your operations, including worldwide onsite service, preventative maintenance, training, and online or telephone technical support.



Navigate to any point on your sample by clicking on any open image

• Point database for rapid return to multiple points of interest